

LANES

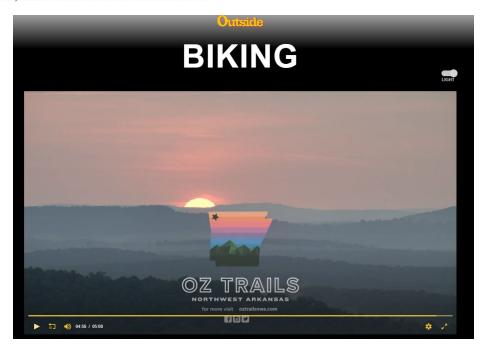




In Arkansas, the Bike's Best Friend Is

Walmart

ERICA SWEENEY MAY 18, 2018






Explore IMBA

Meet IMBA

2016 MBA World Summit Recaps

By: Eleanor Blick • Posted: November 30, 2016







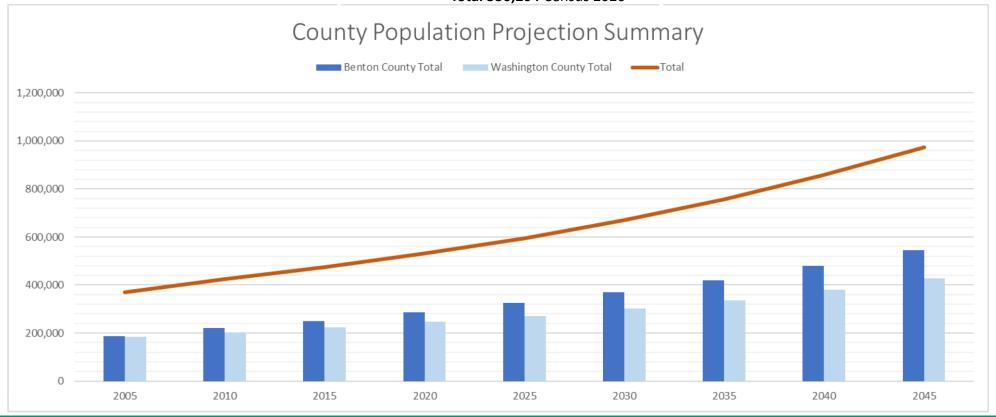




BENTON AND WASHINGTON COUNTIES - Population Projection Totals:

Years	2005	2010	2015	2020	2025	2030	2035	2040	2045
Total Population	370,552	424,404	474,867	531,304	594,313	669,707	757,409	858,283	974,275
Benton County Total	186,756	221,339	251,016	285,496	324,208	368,740	420,139	478,857	545,893
Washington County Total	183,796	203,065	223,851	245,808	270,105	300,967	337,270	379,426	428,382

Benton County 284,333 Census 2020 Washington County 245,871 Census 2020 Total 530,204 Census 2020


















\$86 MILLION IN HEALTH RELATED COSTS

\$51 MILLION IN BUSINESS BENEFITS

\$137 MILLION IN ECONOMIC BENEFIT



LANES

TL/DR

- Leverage enthusiasm of passionate community members
- Invest in active transportation projects
- Accessibility, security, and amenities are invaluable for tourists
- Both bicycle-friendly culture and bicycle-friendly infrastructure are needed
- Elect officials that prioritize biking and active transportation
- Seek alternative funding sources and partnerships
- Don't forget your volunteers!